
# VIRGINIA BANKERS' ASSOCIATION

globalpayments





# Leading with strength —now and tomorrow

2023 ADJ NET REVENUE

\$8.67b

WORLDWIDE TEAM MEMBERS

~27,000

4.6m

merchant

170

countries served cross-border

41

countries with a physical presence 70b

transactions annually

3,900

global sales professionals

Statistics as of February 2023











### Financial Institution Partners

















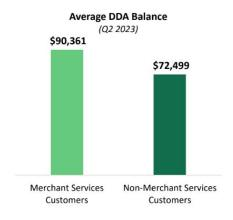




### Value of FI Merchant Service

Merchant services customers bring in more money to and through the financial institutions - leading to greater opportunity of cross selling other financial products to these customers.

High-performing FI's see over double the usage of commercial loans, business bill pay, and treasury management compared to low performers. High performing FI's are capturing merchant service opportunities at the time of account opening.



**Non-Merchant Services Banking Product Business Deposits - Checking** 93% 77% Business Online/Mobile Banking - ACH & Wire 50% 30% **Business Bill Pay** 31% 16% Commercial Loans (Auto, Mortgage, LOCs) 31% 16% Treasury Management (Safe, Deposit, RDC, etc.) 29% 13% **Business Credit Card** 23% 10%






Source: TSG analysis

# **Banker Experience** | Stronger Together





Our community of Financial Institution Relationship Managers is supported by specialized teams equipped to address the unique needs of your business clients, regardless of their size, complexity and needs.



# Welcome to Virginia



globalpayments

### Virginia takes top spot for most business friendly state 2024

### 818,450 businesses


Service Industry

Healthcare

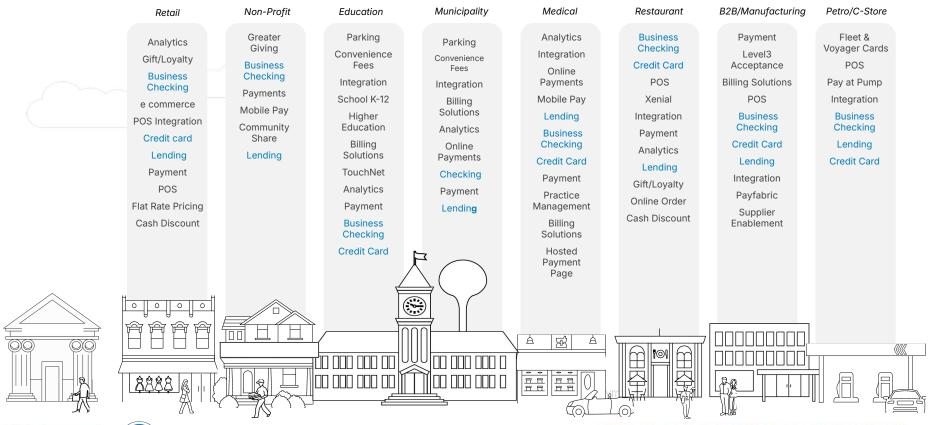
Retail

**Professional** 

**308,662** businesses process with Global Payments



# **Deepen** Client Relationships



# Portfolio Value

	Year 1	Year 2	Year 3	Year 4	Year 5	Total
\$'s in thousands	Bank Name - EXAMPLE					
MIDs - New 0-50K	5,971	4,180	1,791	-	-	11,942
MIDs - New 50K-10M	3,226	2,258	968	-	-	6,451
MIDs - New 10M+	32	25	14	(*)		72
MIDs - New BAU	312	335	361	388	417	1,812
MIDs - Existing	1,550	-	-	-	-	1,550
Total MIDs (Net Attriton)	9,358	13,990	14,491	12,320	10,482	
Sales Volume - New 0-50K	\$66,534	\$106,794	\$169,958	\$164,886	\$144,157	\$652,328
Sales Volume - New 50K-10M	\$1,334,470	\$2,053,917	\$3,141,032	\$2,980,463	\$2,558,728	\$12,068,609
Sales Volume - New 10M+	\$400,140	\$685,122	\$1,221,252	\$1,328,567	\$1,287,381	\$4,922,462
Sales Volume - BAU	\$29,640	\$92,351	\$160,507	\$234,721	\$315,669	\$832,889
Sales Volume - Existing	\$483,805	\$368,170	\$280,173	\$213,209	\$162,249	\$1,507,606
Sales Volume - Total	\$2,314,589	\$3,306,353	\$4,972,922	\$4,921,845	\$4,468,184	\$19,983,895
Residuals - New 0-50K	\$142	\$228	\$362	\$351	\$307	\$1,390
Residuals - New 50K-10M	\$3,141	\$4,837	\$7,402	\$7,027	\$6,036	\$28,443
Residuals - New 10M+	\$62	\$107	\$194	\$214	\$211	\$788
Residuals - BAU	\$39	\$123	\$217	\$322	\$439	\$1,139
Residuals - Existing	\$2,220	\$1,685	\$1,278	\$970	\$736	\$6,889
Total Payments to Bank	\$8,295	\$8,729	\$10,355	\$9,152	\$8,004	\$44,534



## Let's continue the discussion.

Carrie Staut | 706-442-9102 | Carrie.Staut@GlobalPay.com

MyTran Borrego | 303-518-1387 | MyTran.Borrego@GlobalPay.com

